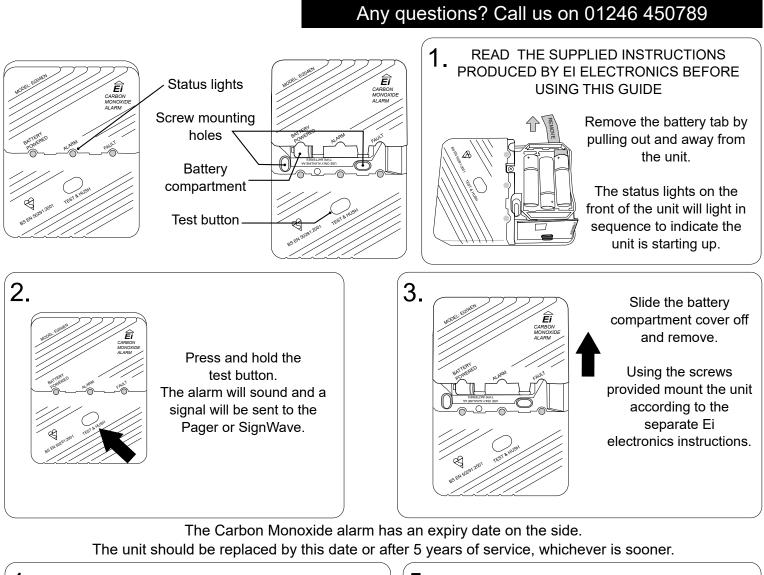
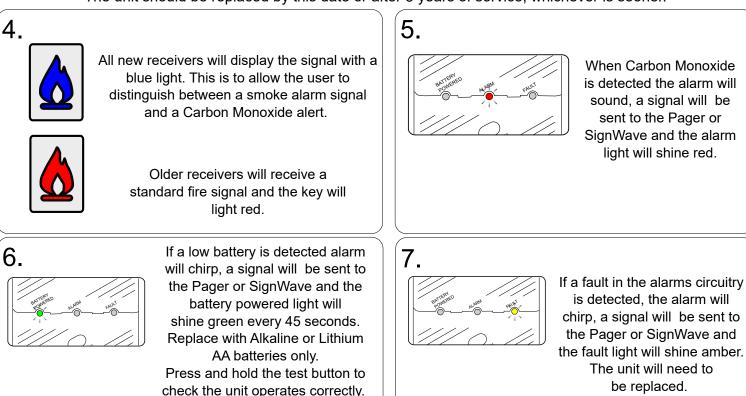
Quick start guide CO4A-2230-EU MkII Wireless Carbon Monoxide alarm







WARNING! Your device and its accessories are not toys. They may contain small parts. Keep them out of the reach of small children.

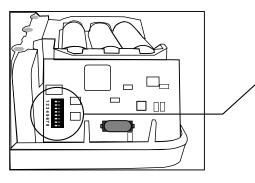
Advanced settings CO4A-2230-EU MkII Wireless Carbon Monoxide alarm

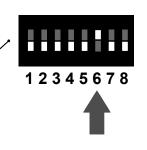


System channel override

Any questions? Call us on 01246 450789

Key 6 is for system channel override. If it is set all SignWave and Pager units within range will activate when the smoke alarm triggers regardless of what system channel they are on. This can be used in multi occupancy dwellings where a number of systems are working independently of each other but it is beneficial to have communal Carbon Monoxide cover.





Changing the system channel code

NOTE. In most cases it is not necessary to change the system code. However, when one or more systems are in close proximity, system codes can be used to avoid interference from other SA3000 systems using up to a maximum of 16 system channels.

The monitor is supplied with no system code switches set (system code 1). For reference this is the factory setting should you need to re-set the unit.

System codes can be set using key switches 1 - 4. The diagram to the right shows the 16 possible combinations. Be sure that the same system code is set on the receiver to be used and any other monitors in that system.

